


Accelerating out of the New Normal: How can SWFs win in a slow growth economy?

Dr Massimiliano Castelli, Head of Strategy, Global Sovereign Markets, UBS Asset Management



Which "New Normal" are we moving in?

Global economics

- The global economic outlook has recently improved and there is growing evidence of a broad based pickup in growth. Is this time different?
- Commodity prices recently stabilized after the sharp correction in 2015-16. Commodityexporting economies adjusted their fiscal/monetary position. Are current oil prices the new normal?
- Economic transformation is underway, with the drivers of growth shifting towards climate change (despite Trump!), innovative and disruptive technologies and the high-tech service sector. Are SWFs adapting?

2. Global politics

- To what extent will **Trump** curb global trade, re-negotiate international agreements and weaken western defense alliances?
- Are Brexit and the Trump's victory one-off events or the beginning a global populist anti-globalization trend?
- Could this in particular affect the macroeconomic model of exportoriented Emerging economies?
- Is current optimism about European politics justified or can we expect populism and anti-establishment sentiment to find new vigor going forward?
- Could Trump be the ideal candidate to counter the feared consequences of Fed tightening with expansive fiscal policy?

3. Global markets

- Normalization in monetary policy appears to be closer than before. Will global markets be able to cope with this regime change?
- The specter of rising interest rates makes longer-duration fixed income investments more challenging. Fixed income returns can be negative!
- Valuations in key markets are stretched and complacency might have reached levels at which sudden spikes in volatility could be painful.
- SWFs experienced good returns over the last two decades. Are we entering a period of low returns?
- Are SWFs well equipped to deal with these investment challenges?



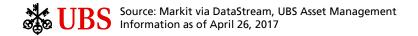
Source: UBS AM, 2017.

Global cycle: Ten years after the financial crisis

The global situation appears to have improved over the last 4–6 months

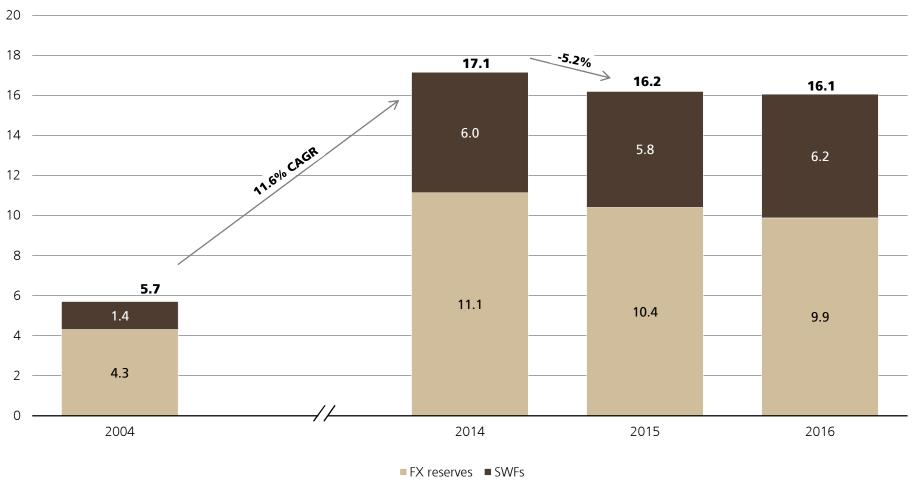
Global PMI Heat Map

	Feb-16	Mar-16	Apr-16	May-16	Jun-16	Jul-16	Aug-16	Sep-16	Oct-16	Nov-16	Dec-16	Jan-17	Feb-17	Mar-17	Apr-17
US	51.3	51.5	50.8	50.7	51.3	52.9	52	51.5	53.4	54.1	54.3	55	54.2	53.3	52.8
China	48	49.7	49.4	49.2	48.6	50.6	50	50.1	51.2	50.9	51.9	51	51.7	51.2	
Eurozone	51.2	51.6	51.7	51.5	52.8	52	51.7	52.6	53.5	53.7	54.9	55.2	55.4	56.2	56.8
Spain	54.1	53.4	53.5	51.8	52.2	51	51	52.3	53.3	54.5	55.3	55.6	54.8	53.9	
France	50.2	49.6	48	48.4	48.3	48.6	48.3	49.7	51.8	51.7	53.5	53.6	52.2	53.3	55.1
Italy	52.2	53.5	53.9	52.4	53.5	51.2	49.8	51	50.9	52.2	53.2	53	55	55.7	
Germany	50.5	50.7	51.8	52.1	54.5	53.8	53.6	54.3	55	54.3	55.6	56.4	56.8	58.3	58.2
UK	50.9	51.2	49.7	50.7	52.5	48.2	53.5	55.2	54.6	53.5	56	55.4	54.5	54.2	
EM	48.9	50.2	49.6	49.5	49.2	50.3	50.1	50.3	51	50.7	51	50.8	51.3	51.6	
Mexico	53.1	53.2	52.4	53.6	51.1	50.6	50.9	51.9	51.8	51.1	50.2	50.8	50.6	51.5	
India	51.1	52.4	50.5	50.7	51.7	51.8	52.6	52.1	54.4	52.3	49.6	50.4	50.7	52.5	
Canada	49.4	51.5	52.2	52.1	51.8	51.9	51.1	50.3	51.1	51.5	51.8	53.5	54.7	55.5	
Japan	50.1	49.1	48.2	47.7	48.1	49.3	49.5	50.4	51.4	51.3	52.4	52.7	53.3	52.4	52.8



In 2016 sovereign wealth stabilized

FX reserves and SWFs, USD trillion

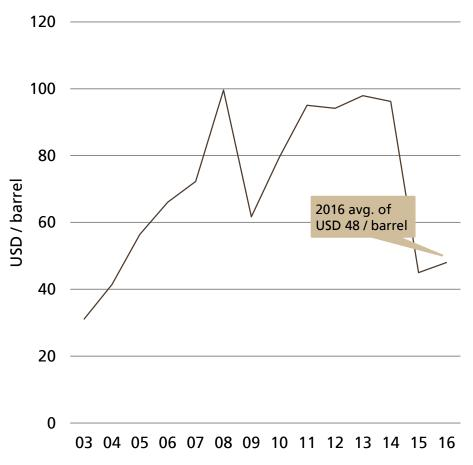


Source: World Bank and Sovereign Wealth Fund Institute. Data as of year-end 2016. SAMA and SAFE counted within FX reserves.

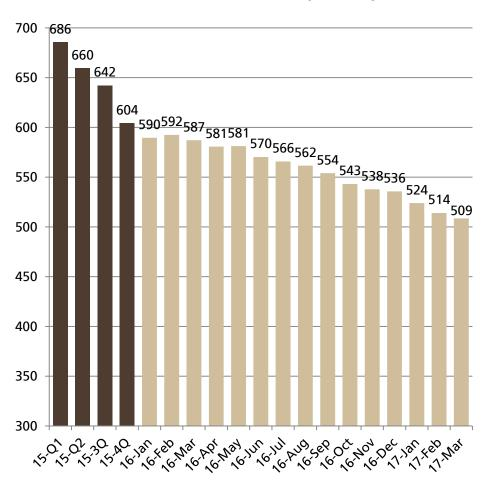


Oil prices and Saudi FX reserves

Oil Prices, WTI 2003 – 16 (USD/barrel)



Saudi Arabia official reserve assets (USD bn)

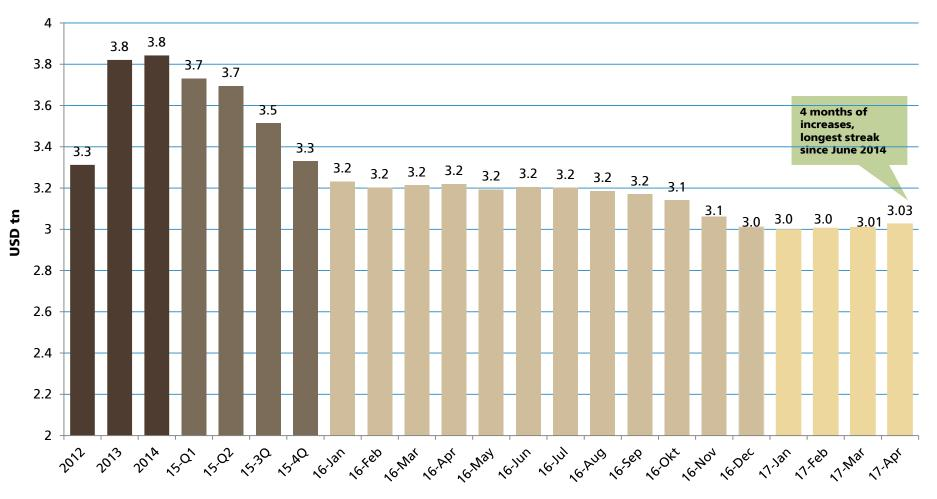


Source: IMF World Economic Outlook as of April 2017, SAMA 2017.



Chinese FX Reserves

China FX reserves (USD tn)



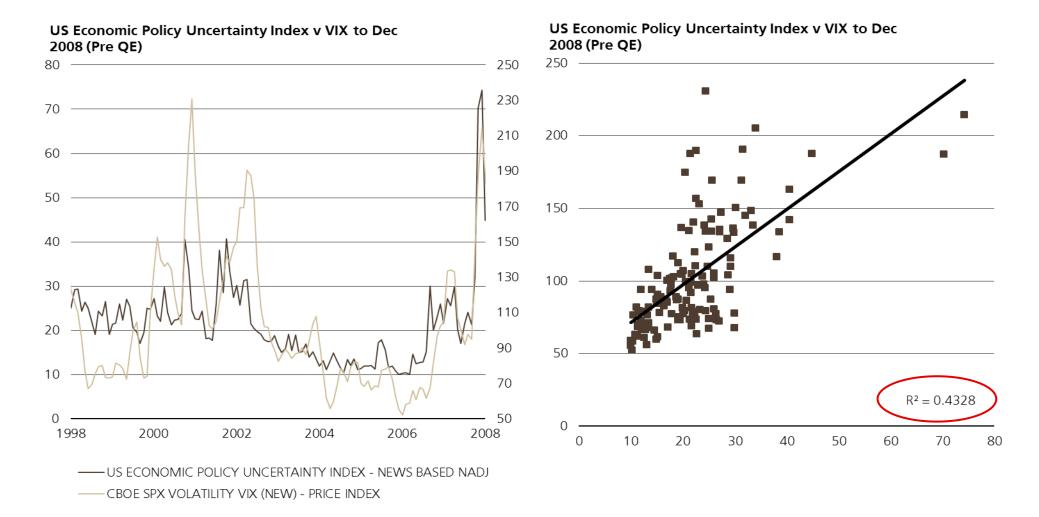
Source: SAFE May 2017



5

Impact of QE on implied volatility

Relationship between policy uncertainty and implied volatility well established pre-QE...

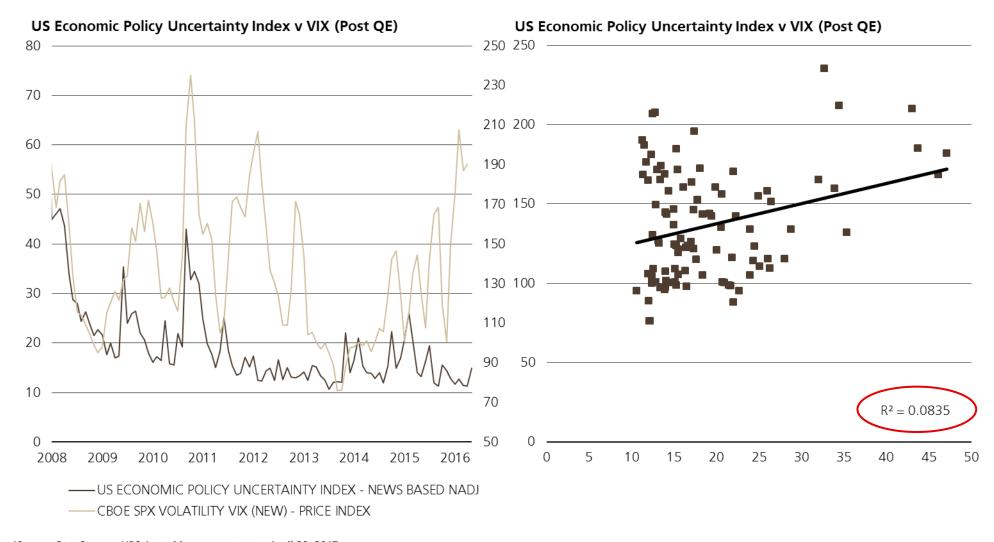


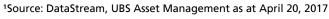




Impact of QE on implied volatility

...but relationship between policy uncertainty and VIX has broken down in a QE world

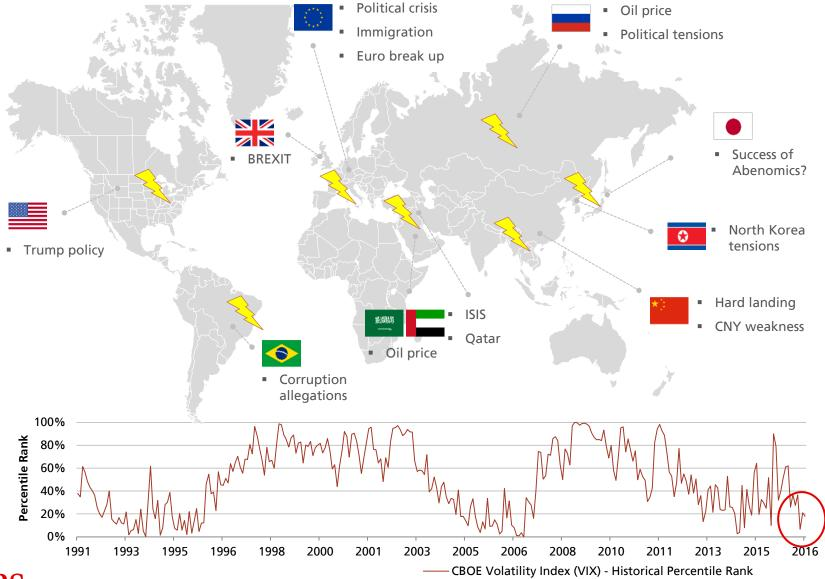






Political outlook - Higher volatility ahead?

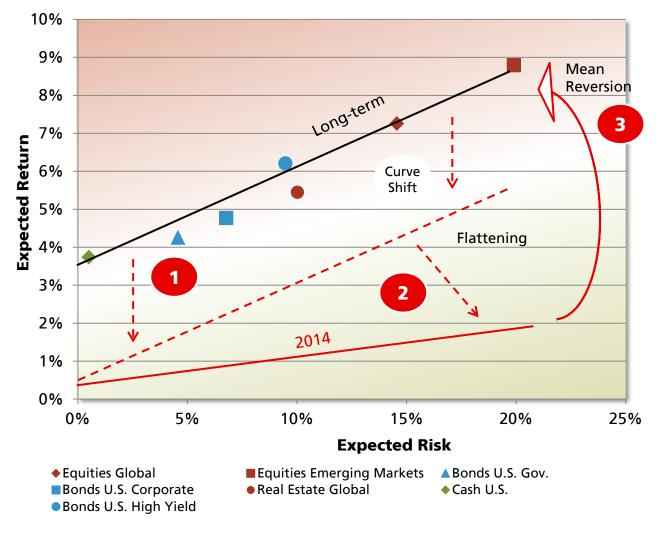
No lack of political concerns





How will normalisation happen?

The end of quantitative easing poses major risks in terms of asset class volatility

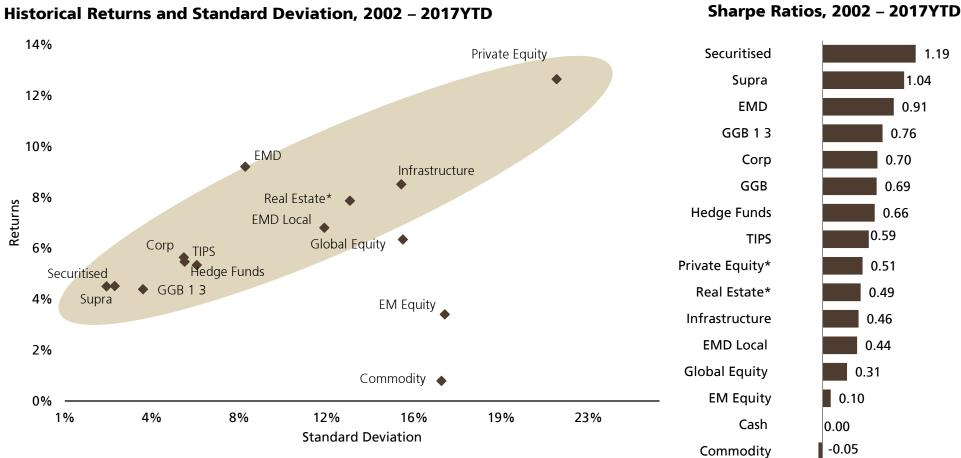


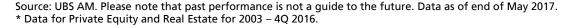
- Following the financial crisis, the generally low interest rate environment led to a parallel downward shift of the risk/return curve, leading to generally lower expected returns for the same level of risk
- 2) As a consequence of QE measures, a further flattening of the risk/return curve happened, forcing investors to search for yield by investing in alternative and illiquid asset classes which are associated with high expected risk
- 3) How will the return to more "normal" financial market conditions take place? Expect more volatility as monetary policy conditions shift



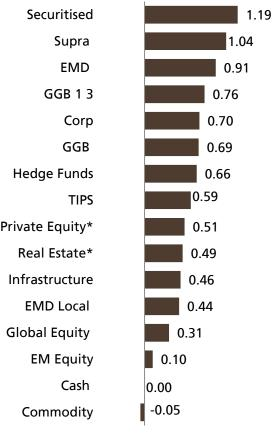
The era of fixed income

In risk-adjusted terms, fixed income assets performed strongly over the last fifteen years







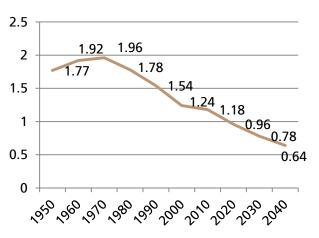


0.00 0.50 1.00 1.50

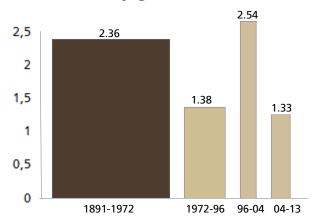
Low growth & low return: Cyclical or structural?

The probability of the lower-for-longer scenario has fallen following Trump's election

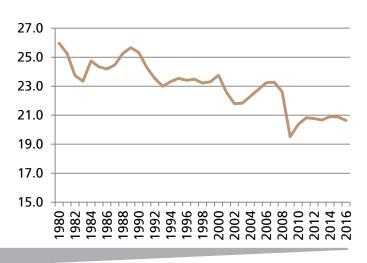
Population growth (%)



Productivity growth (%)



Investment rate (%) Advanced econ



Scenario A: Normalisation (60%)

Scenario A assumptions:

- Moderate rise in global rates and equity prices
- Inflation (US) at constant 2%
- US T-Bills rising to 2.20% over next 5 years
- **US 10-year yields** rising moderately to 3.5% in five years
- US equities overvalued, most non-US markets undervalued

Scenario B: Recession (30%)

Scenario B assumptions:

- Recession followed by low growth
- **Inflation** increasing only gradually, reaching 1.5% in five years
- **US T-Bills** declining, reaching 0.0% in five years
- US 10-year yields falling to 1.0% in five years
- Global equities initially dropping up to 30%, followed by a gradual recovery of 5% annually.

Scenario C: Stagflation (10%)

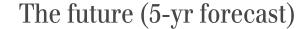
Scenario C assumptions:

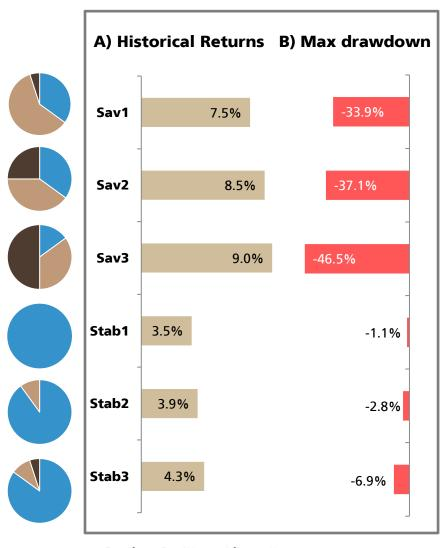
- Stagflation with steadily rising inflation and lackluster real returns
- **Inflation** steadily rising, reaching 5% in five years
- **US T-Bills** reaching 3.2% in five years
- US 10-year yields rising to 4.5% in five years
- Hard equity hit in first year, lackluster real returns subsequently.

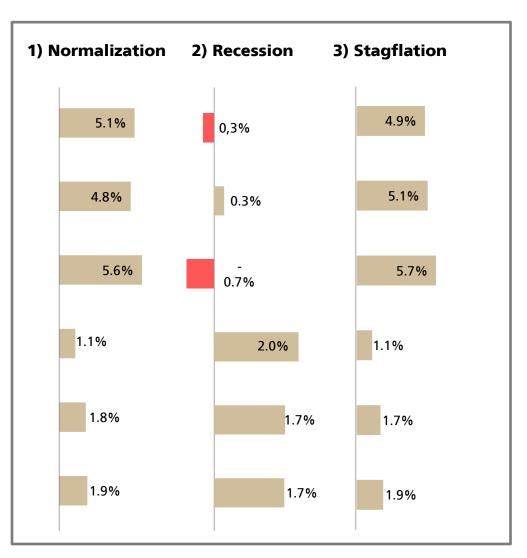


Lower expected returns across all scenarios

The past (2003-2017YTD)







■Bonds ■Equities ■Alternatives



Options to address key investment challenges

How to invest going forward – and which questions should SWFs address to meet current and future challenges



• Increase or decrease risk?

Lower-for-longer might imply the need to go even further out on the risk curve – but what maximum loss is an institution willing to take? Political and governmental / regulatory backing for changes in risk appetite and investment style?



More illiquidity premium?

Data suggests that illiquid assets will continue to offer superior returns and SWFs without current liquidity needs are uniquely positioned to take advantage – what happens in case of forced selling? Do institutions and sponsoring governments have a fiscal rule that governs investment horizon and withdrawal rules?



• Establish a more tactical asset allocation approach?

An ongoing low-return environment or more challenging investment regimes than in the past (e.g. stagflation) will require much more active investment styles

Factor investing with related TAA, use of derivatives. Are all SWFs ready from an organisational point of view?



• Invest in high growth sectors and countries?

SWFs are more and more tasked to play a key role in transforming the domestic economy, away from a carbon-based macroeconomic structure to sustainable revenue sources, while 'leap-frogging' the economy to the Second Machine Age

Investments in innovative and disruptive technologies are notoriously difficult for investors, and require substantial know-how and in-house resources



What does the latest Bocconi report tells us?

• Investments hitting the bottom

Clearly a delayed effect of the drop in oil prices, but also certain other concerns, i.e. current asset prices and secular stagnation

Commodity-based SWFs will have to strike the right balance between liquidity and illiquidity

• The rise of Asia

This is also a reflection of the lower investment activities of commodity-based SWFs. Asian SWFs have more flexibility as economies are less dependent on oil

Asian SWFs well positioned to take the lead in the global economic transformation. Gulf SWFs will follow

• Hunting Unicorns

Investments in innovative technologies driven by search for extra returns in a low return environment and need to embrace the technological revolution

Hunting Unicorns is a risky business and only a few SWFs have the know-how and in-house experience required

• The retreat from safe assets

The retreat from RE reflects valuation concerns and the high exposure of Gulf SWFs. But RE will remain an important asset class given its diversification benefits It shows how difficult it is to make infrastructure a broadly investable asset class. Are there more radical policy options?

• Banks Out

Different factors at play, including lower return on capital, impact of disruptive technologies, financial repression and low interest rates

Will monetary policy normalisation and rising interest rates resuscitate investors' interest?

 Sovereign-Private Partnership Co-financing has been a rising trend for many years now. Risk sharing, investors' interest alignment and better control over decisions are the key drivers

This model is likely to continue growing as newly created SWFs are more focused on direct investments. A sovereign-sovereign partnership?

America First

US has the most liquid and deep capital markets and is at the forefront of the high tech revolution.

The US will remain a key market for global investors. But the end of USD strengthening could have an impact. Europe's renaissance?



Source: UBS Asset Management 2017. For illustrative purposes only.

Contact information

Dr Massimiliano Castelli Head of Strategy & Advice Global Sovereign Markets

Tel: + 41 79 84 99 448 massimiliano.castelli@ubs.com

Philipp Salman Strategy & Advice Global Sovereign Markets

Tel: + 41 44 234 66 27 philipp.salman@ubs.com

www.ubs.com



Massimiliano Castelli, PhD, MSC

Head Global Strategy, Global Sovereign Markets Managing Director

Years of financial industry experience: 14 Education: University of Rome (Italy), PhD; University of London (UK), MSc

- As Head of Strategy he analyses the market trends affecting the investment behavior of central banks, sovereign wealth funds and other state-controlled investment institutions and work closely with the investment teams in providing investment advice and developing tailored investment solutions for this client segment
- Max established himself as a global thought leader on the macroeconomic, financial and political trends in sovereign wealth management. He has often been called in by leading institutions as an expert on global economic and financial matters. Max has recently published The New Economics of Sovereign Wealth Funds in the Wiley Finance Series, a book providing a thorough guide to sovereign wealth funds, covering the drivers of the industry, how it operates and grows, the interest from and in Western markets and the pivotal role that sovereign wealth funds play in the world economy
- In his fifteen year long international professional career, Max has been Head of governmental affairs for UBS in Europe, Middle East and Africa, Senior Economist for the Middle East region at UBS and consultant advising governments and corporates in emerging markets on behalf of international institutions
- Max holds a PhD in Economics from the University of Rome where he lectured and a Msc in Economics from the University of London.



Disclaimer

This document is intended for limited distribution to the participants to the Sovereign Investment Workshop, Milan, July the 14^{th.} Using, copying, reproducing, redistributing or republishing any part of this publication without the written permission of UBS Asset Management is prohibited. Any statements made regarding investment performance objectives, risk and/ or return targets shall not constitute a representation or warranty that such objectives or expectations will be achieved. The information and opinions contained in this document have been compiled or arrived at based upon information obtained from sources believed to be reliable and in good faith but no responsibility is accepted for any errors or omissions. All such information and opinions are subject to change without notice. A number of the comments in this document are based on current expectations and are considered "forward looking statements". Actual future results, however, may prove to be different from expectations. The opinions expressed are a reflection of UBS Asset Management's best judgment at the time this report is compiled, and any obligation to update or alter forward looking statement as a result of new information, future events, or otherwise is disclaimed. Investors should be aware that past performance of investment is not necessarily a guide to future performance. Potential for profit is accompanied by possibility of loss. It should not be assumed that any of the securities transactions or holdings referred to herein were or will prove to be profitable, or that the investment recommendations or decisions we make in the future will be profitable or will equal the investment performance of the securities referred to in this document. This document is a marketing communication. Any market or investment views expressed are not intended to be investment research. This document is for distribution only under such circumstances as may be permitted by applicable law. It was written without reference to any specific or future investment objective, financial or tax situation or requirement on the part of a particular individual or group. This information is not intended to provide, and should not be relied upon for, accounting, legal or tax advice, or investment recommendations. You should consult your tax, legal, accounting or other specialist advisors as to the legal and tax implications of investing; for example, you should consult your tax advisor in order to fully understand the federal, state, local and foreign income tax consequences of a foreign investment. UBS Asset Management, its related companies, or its clients, may from time to time, have long or short positions in, buy or sell securities or related securities referred to in this material. This document does not constitute an offer to sell or a solicitation to offer to buy any securities and nothing in this shall limit or restrict the particular terms of any specific offering. The investment strategies mentioned in this document may or may not be in existence yet. Accordingly the terms outlined in this document may vary when the investment strategies have been finalized. Offers will be made only to qualified investors/ professional clients by means of a prospectus or confidential private placement memorandum providing information as to the specifics of the offering. The prospectus or confidential private placement memorandum should be examined fully before investing in the offering. No offer of any interest in any product will be made in any jurisdiction in which the offer, solicitation or sale is not permitted, or to any person to whom it is unlawful to make such offer, solicitation or sale. With investment in infrastructure (via direct investment, closed-end funds and or open ended funds), the underlying assets are very illiquid. In certain circumstances, repatriations might be delayed if an investment is not readily saleable and there is insufficient cash within the portfolio. Source for all data and charts (if not indicated otherwise): UBS Asset Management or one of the Fund's portfolio companies.

This document has been issued by UBS AG, a company registered under the Laws of Switzerland.

© UBS 2017. The key symbol and UBS are among the registered and unregistered trademarks of UBS. All rights reserved.

